# **Imagine**

### IMG-800-S

With refined styling and a streamlined profile, the Imagine is packed with new design innovations. This banner stand is our most popular removable cassette roller system and has been specially designed for maximum convenience and ease of use.







integrated pole storage



easy connection with cam lock and channel

We are continually improving and modifying our product range and reserve the right to vary the specifications without prior notice. All dimensions and weights quoted are approximate and we accept no responsibility for variance. E&OE. See Graphic Templates for graphic bleed specifications.

### features and benefits:

- Variable height = 29.5" 83.35"
- Drop-in interchangable cassette accomodates graphic media up to 17.72 milimeters thick\*
- **New** telescopic pole
- **New** integrated pole storage for the twist & lock Anti-slip strips along base telescopic pole
- **New** accessory channel featured on the top of the unit (to add a literature pocket or arm table accessory)
- Add your own branding using the slide in graphic channel along the banner stand base
- Premium form molded EVA bag included
- Graphic tensioner
- Lifetime warranty against manufacturer

### dimensions:

### Hardware

### Assembled unit:

87"(h) max x 34.25"(w) x 8.50"(d) approx. 2210mm(h) x 870mm(w) x 220mm(d) approx.

### Base dimensions:

3.75"(h) x 34.10"(w) x 8.50"(d) approx. 95mm(h) x 865mm(w) x 215mm(d) approx.

### Weight:

10.9lbs/4.95kg approx. (including carry bag) (Installed graphic add weight)

### Shipping

Shipping dimensions - ships in one box 37"(h) x 12"(w) x 5"(d) 920mm(h) x 290mm(w) x 110mm(d)

### Approximate shipping weight:

17lbs/7.71kgshipping weight with graphic approx.

11lbs/4.95kg shipping weight without graphic approx.

### Graphic

### Visible dimensions:

83.35" max(h) x 31.50"(w) 2117mm(h) x 800mm(w)

29.5" min(h) x 31.50"(w) 750mm(h) x 800mm(w)

Grippa top rail attachment recommended for semi-permanent or long term use. Adhesive top rail attachment recommended for short term use.

**WARNING**: Always attach graphic to base and top rail before removing the locking pin. After fitting, the graphic should be left for 24 hours before use to ensure the adhesive bonds sufficiently. Opening the base will invalidate the product warranty.

Graphic tension may be re-applied or added by turning the ratchet tensioner clockwise.



### additional information:

Graphic materials: 14oz. anti-curl vinyl, 8oz. oxford, 11 mil melinex

Stand-off rectangle counter top is available in black thermoform only.

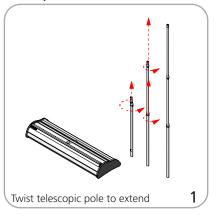
Stand-off literature rack is available (L112-2 only)

### additional information:

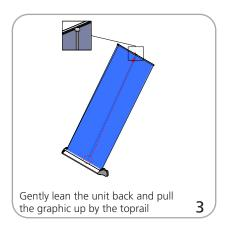
Lumina 2 banner lighting option available

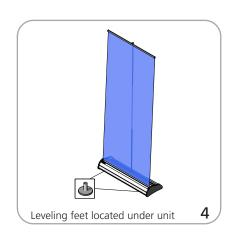


## Set-up

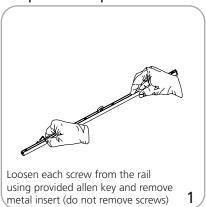


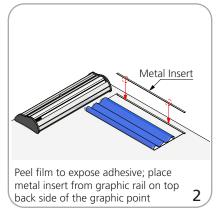


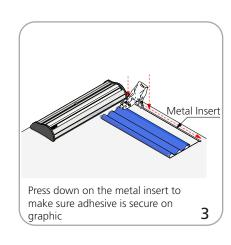


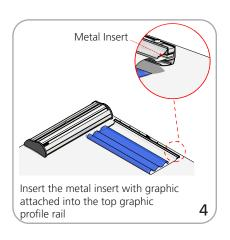


# Graphic to top rail attachment (metal insert)

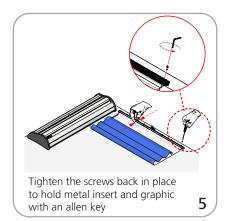


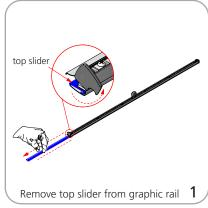


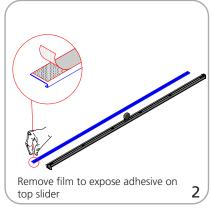


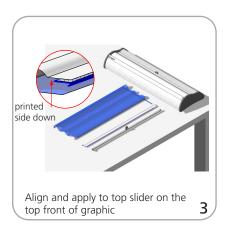






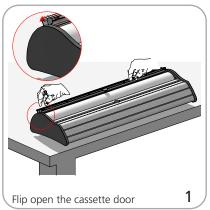







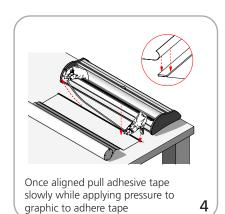
# Insert graphic onto graphic rail

# Graphic to base attachment

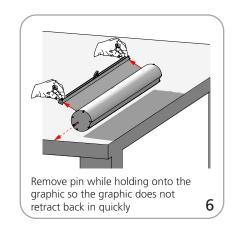


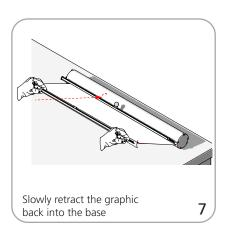


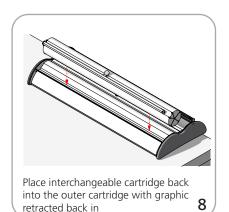




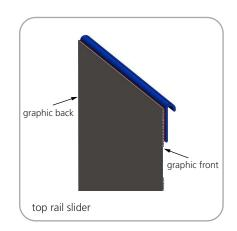








retracted back in



# **Check out these related products:**





Barracuda







